mansaver[®]

- Balanced C-Frame Fork Lifters for any
- Designed for safety and ease of use

application

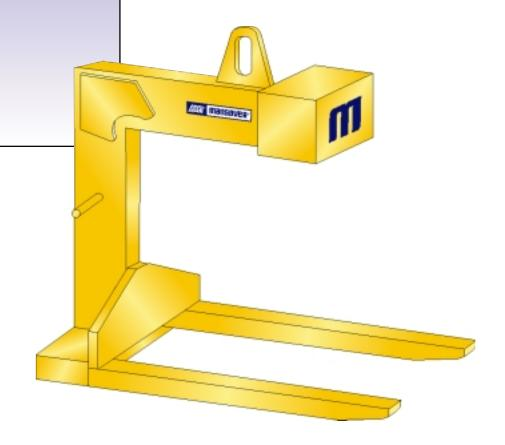
• Available in any required load capacity

G1274M C-Frame Fork Lifters

G1274M C-FRAME FORK LIFTERS

Mansaver® offers G1274M balanced fork lifters both in standard and custom designed configurations to meet the specific requirements of your application.

All ACCO C-Hooks conform to ASME B30.20 specifications for below-the-hook lifting devices. Standard paint is ACCO safety yellow machine enamel.



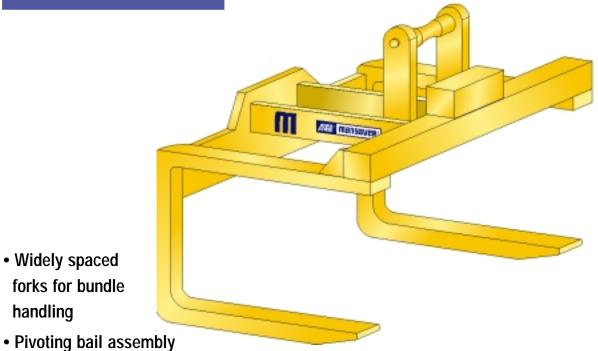
• Standard pallet style lifter with fixed forks

Authorized Sales & Service

J. HERBERT CORPORATION
Call 1-800-255-0588
407-846-0588 Fax: 846-1066
info@jherbertcorp.com

Visit us online:
www.jherbertcorp.com







· High capacity lifter with manual fork spread adjustment

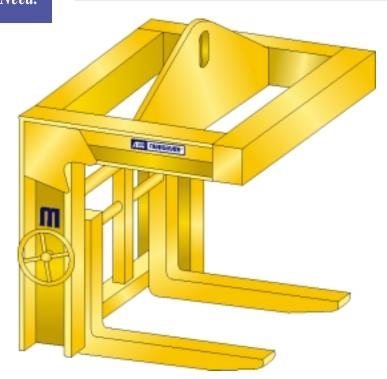


· Widely spaced forks for bundle

handling







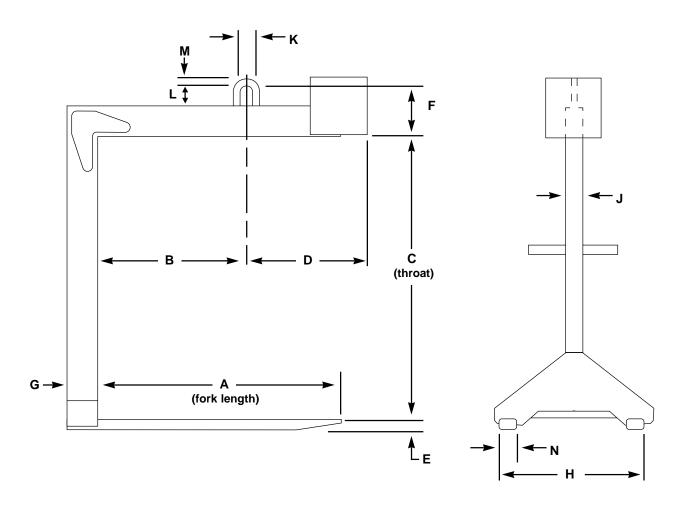
 High capacity lifter with screw driven fork spread adjustment

Authorized Sales & Service

J. HERBERT CORPORATION
Call 1-800-255-0588
407-846-0588 Fax: 846-1066
info@jherbertcorp.com

Visit us online:
www.jherbertcorp.com





Сар.	Pallet Size	Wt.	Α	В	С	D	E	F	G	Н	J	К	L	М	N	Catalog No.
1 Ton	36	445	31	19	36	15	2	9	5.25	25	3	1.5	4	1	3	A106885
	48	555	42	25	48	21	2	9	5.25	25	3	1.5	4	1	3	A106881
2 Ton	36	650	31	19	36	15	2	12	6.25	25	4	2.5	6	1.5	4.5	A106886
	48	800	42	25	48	21	2	12	6.25	25	4	2.5	6	1.5	4.5	A106882
3 Ton	36	850	31	19	36	15	2	13	7.25	25	5	2.5	6	1.5	5	A106887
	48	1100	42	25	48	21	2	13	7.25	27	5	2.5	6	1.5	5	A106883
5 Ton	36	1440	31	19	36	15	2.5	18	10.37	25	6	3	8	2	5	A106888
	48	1740	42	25	48	21	2.5	18	10.37	30	6	3	8	2	5	A106884

Note: all dimensions shown are in inches and are approximate. Center of load must be on center line of crane hook before lifting.

8.2.4 **A**GGO®

Authorized Sales & Service

J. HERBERT CORPORATION
Call 1-800-255-0588
407-846-0588 Fax: 846-1066
info@jherbertcorp.com

Visit us online:
www.jherbertcorp.com



Selection Guide

All Mansaver® G1274M C-Frame Fork lifters are designed to perform specific lifting tasks in conjunction with other lifting equipment.

The C-Frame Fork lifter examples on the preceding

Lifting Hoist Hook Information on reverse side

Clear Form

pages and the fill-in tables below are intended to assist in determining what C-Frame Fork design is best suited to your lifting task. Please supply available application information and submit to the Mansaver® sales department for pricing and further assistance in equipment choice.

All ACCO Mansaver® Products meet or exceed ANSI B.30.20* for "Below The Hook" lifting devices.

All ACCO Mansaver® Products have a one year warranty on workmanship and materials.**

* Please refer to ANSI Standards B.30.20 and B.30.9 for all lifting applications and guidelines.

<u>/cco</u>®

** Consult the factory for further details.

LUAD INFURMATION:
Load description (palletized load, bundled load (other):
Load dimension or range of dimensions:
Available fork space under load:
Maximum load weight:
C-FRAME FORK LIFTER INFORMATION:
Required lifter capacity:
Capacity of the hoist lifter will be used with:
Lifter type (fixed or adjustable forks, more than (2) forks, rotating or adjustable bail, other):
Required fork centers or range of centers:
Options (special paint, special markings, bumpers):

Authorized Sales & Service

J. HERBERT CORPORATION

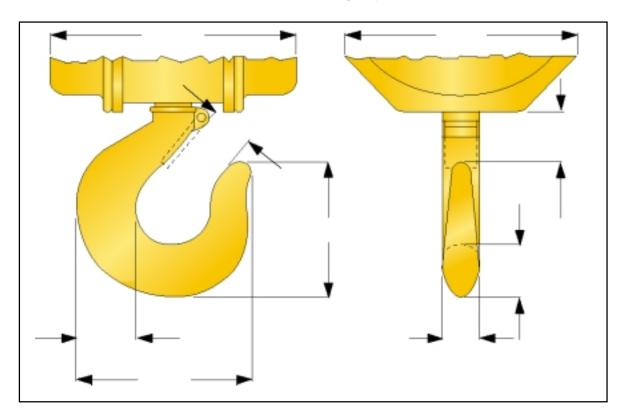
Call 1-800-255-0588 407-846-0588 Fax: 846-1066 info@jherbertcorp.com

Visit us online: www.jherbertcorp.com



Lifting Hoist Hook Information

(Please Fill Out Completely)





Acco Chain & Lifting Products Division

76 Acco Drive, Box 792, York, PA 17405 Telephone 800-967-7333 Fax 800-715-8897 www.accolifting.com



Authorized Sales & Service

J. HERBERT CORPORATION
Call 1-800-255-0588
407-846-0588 Fax: 846-1066
info@jherbertcorp.com

Visit us online: www.jherbertcorp.com

